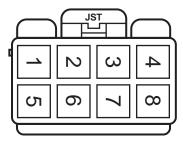
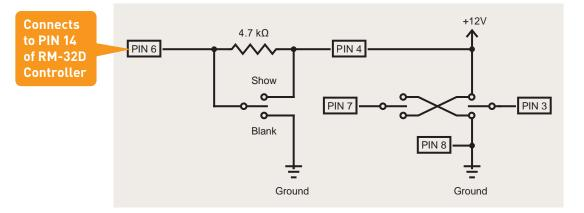
VMS CONTROL PANEL






JST CONNECTOR - 8 PIN

| Pin 1 | RS-232 RX to RM-32D | GREEN |
|-------|--------------------------|------------------------|
| Pin 5 | RS-232 TX from RM-32D | YELLOW |
| Pin 2 | Not used | |
| Pin 6 | Tamper/On/Blank, V Sense | RED |
| Pin 3 | Hoist Lift + | BLUE or Pump Raise |
| Pin 7 | Hoist Lift - | BROWN or Release Valve |
| Pin 4 | +VE 12V Input | RED from FUSE PANEL |
| Pin 8 | GND | BLACK from BATTERY |

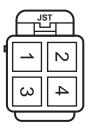




VMS COMPUTER CONNECTION BOARD

| Pin 1 | +12V | RED 2-PAIR |
|-------|----------------------|---------------|
| Pin 2 | RS-232 RX to RM-32 | GREEN 2-PAIR |
| Pin 3 | RS-232 TX from RM-32 | YELLOW 2-PAIR |
| Pin 4 | GND | BLACK 2-PAIR |

Note: VMS Computer Version 2.xx.xx is Legacy and not compatible with current controllers. Version 3.xx.xx can be upgraded via SD Card.



OPTIONAL STR - CONNECTOR ON OPERATOR PANEL

| Pin 1 | Tilt + Switch Output | YELLOW 2-PAIR 2 |
|-------|------------------------|-----------------|
| Pin 2 | Tilt - Switch Output | GREEN 2-PAIR 2 |
| Pin 3 | Rotate + Switch Output | RED 2-PAIR 2 |
| Pin 4 | Rotate - Switch Output | BLACK 2-PAIR 2 |



𝔄 datasigns.com
□□ 1300 850 785



